

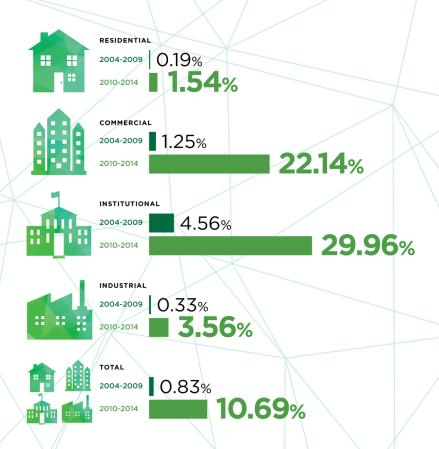


February 6<sup>th</sup> 2019 Lennox Hall, Toronto Region Board of Trade



#### **About CaGBC**

#### GROWTH OF LEED® MARKET PENETRATION BY SECTOR



The Canada Green Building Council (CaGBC) is Canada's national industry association for green buildings and cities.

We have over 2500 corporate members across Canada and have certified over 3000 buildings representing +1 billion sqft of real estate.

We lead market transformation through tools and rating systems, industry training, research and advocacy



#### **Performance Management**







LEED

WELL

PEER

**GRESB** 

SITES

EDGE

PARKSMART

ZERO WASTE

ICP

# **Benchmarking & Disclosure**

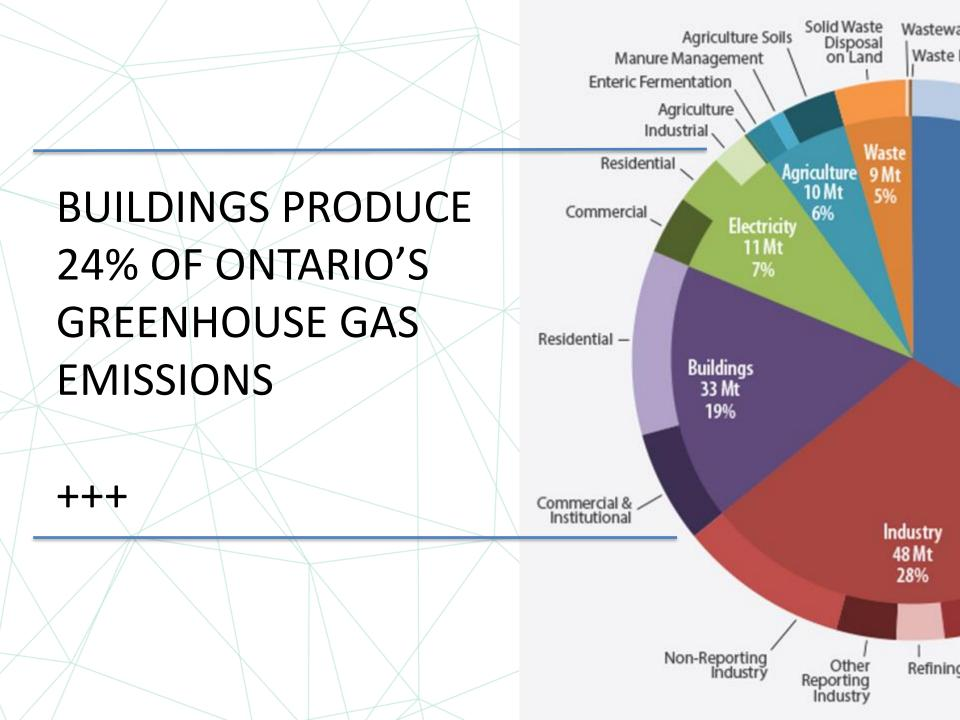
#### Comparison

- Vs Peer Group
- Vs Design
- Vs Past Performance

#### **Evaluation**

- What is good (enough)
- Assessing Impacts
- Tracking Progress

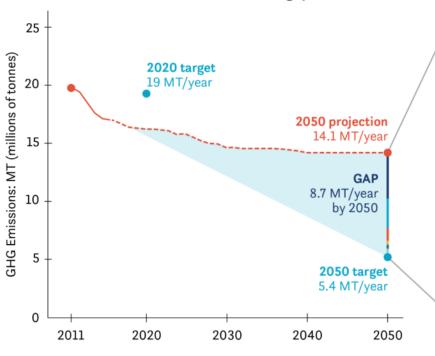




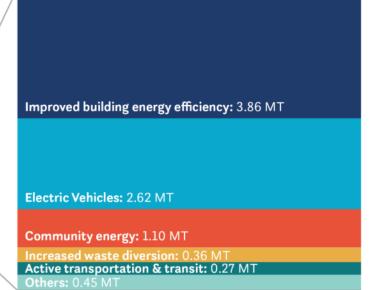
#### Toronto's 2050 GHG Forecast



#### Low-carbon actions can close the 8.7 MT gap



#### TransformTO Low-Carbon Scenario





50% of today's existing building stock will still be in use in

2050

Available energy savings within this building stock are estimated at

20-40%

#### **GETTING TO ZERO CARBON**

- ALL NEW BUILDINGS
   DESIGNED TO ZERO
   CARBON BY 2030
- EXISTING BUILDINGS ½
   ENERGY USE & ZERO
   CARBON 2050







ZERO CARBON BUILDING STANDARD

Canada Green Building Council




#### BENCHMARKING FOR BUILDING OWNERS

- Where am I?
- Where am I going?
- What is possible?



#### **CaGBC** Disclosure Challenge












## **Benchmarking for Cities**

- Where are we?
- Who is Where?
- What is possible?
- Where do we focus?



# ENERGY STAR PORTFOLIO MANAGER TRAINING FEBRUARY 27TH



http://www.cagbctoronto.org



# Supporting Regional Engagement and Capacity Building

|  | 2018<br>Commercial Buildings over<br>250,000 sqft | 2019<br>Commercial and Residential<br>Buildings over 100,000 sqft | 2020<br>Commercial and Residential<br>Buildings over 50,000 sqft |
|--|---|---|--|
| Number of regulated buildings                              | ~900  | ~8,100  | ~18,000  |
| Number of communities with<br>numerous regulated buildings | 8 (pop. over 300,000)                             | 26 (pop. over 100,000)  | 42 (pop. over 50,000)  |
| Compliance rate  | 56%   | TBD   | TBD  |
| First year of public disclosure                            | 2019  | 2020  | 2021   |

High Awareness High Capacity High Value



# **Theory of Change**

Personalized: Outreach and Education must be targeted and relevant





Repeated: Same message repeatedly from trusted sources



Hands-On: Need to learn how to use the tools and accomplish milestones

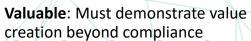














Normalizing Benchmarking



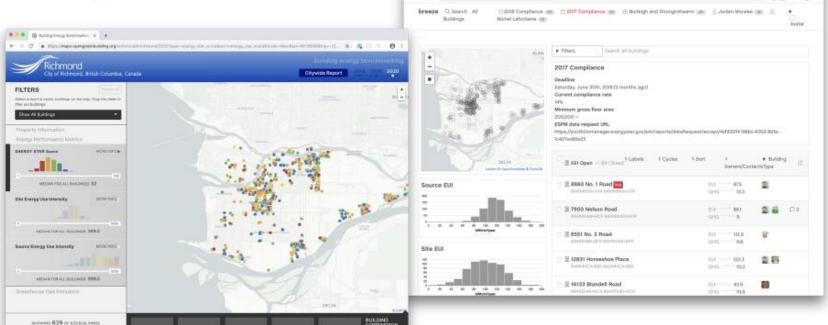


#### **Online Disclosure**



All buildings in Canadian portfolio over 25,000ft<sup>2</sup>

• One full year of data





#### **TORONTO 2030 PLATFORM**

A COLLABORATIVE CARBON REDUCTION PLATFORM FOR DOWNTOWN TORONTO



### **Benefits of Advanced Analytics**

- Detailed Market Segmentation
  - Sector
  - Type
  - Age
  - Geography
- Scenario Mapping



# Benchmarking & Disclosure is a Catalyst



Canada Green Building Council